

Working Paper Series 7 799

Are Interest Rate Options Important for the Assessment of Interest Rate Risk?

Caio Almeida and José Vicente December, 2008

					30 00.036.100/0001-05
Working Paper Series	Brasília	n. 179	Dec.	2008	p. 1-46

ISSN 1518-3548 CGC 00.038.166/0001-05

Working Paper Series

Edited by Research Department (Depep) - E-mail: workingpaper@bcb.gov.br

Editor: Benjamin Miranda Tabak – E-mail: benjamin.tabak@bcb.gov.br Editorial Assistent: Jane Sofia Moita – E-mail: jane.sofia@bcb.gov.br Head of Research Department: Carlos Hamilton Vasconcelos Araújo – E-mail: carlos.araujo@bcb.gov.br

The Banco Central do Brasil Working Papers are all evaluated in double blind referee process.

Reproduction is permitted only if source is stated as follows: Working Paper n. 179.

Authorized by Mário Mesquita, Deputy Governor for Economic Policy.

General Control of Publications

Banco Central do Brasil Secre/Surel/Dimep SBS – Quadra 3 – Bloco B – Edifício-Sede – 1° andar Caixa Postal 8.670 70074-900 Brasília – DF – Brazil Phones: +55 (61) 3414-3710 and 3414-3567 Fax: +55 (61) 3414-3626 E-mail: editor@bcb.gov.br

The views expressed in this work are those of the authors and do not necessarily reflect those of the Banco Central or its members.

Although these Working Papers often represent preliminary work, citation of source is required when used or reproduced.

As opiniões expressas neste trabalho são exclusivamente do(s) autor(es) e não refletem, necessariamente, a visão do Banco Central do Brasil.

Ainda que este artigo represente trabalho preliminar, citação da fonte é requerida mesmo quando reproduzido parcialmente.

Consumer Complaints and Public Enquiries Center

Banco Central do Brasil Secre/Surel/Diate SBS – Quadra 3 – Bloco B – Edifício-Sede – 2° subsolo 70074-900 Brasília – DF – Brazil Fax: +55 (61) 3414-2553 Internet: http://www.bcb.gov.br/?english

Are Interest Rate Options Important for the Assessment of Interest Rate Risk? *

Caio Almeida[†] José Vicente [‡]

The Working Papers should not be reported as representing the views of the Banco Central do Brasil. The views expressed in the papers are those of the author(s) and not necessarily reflect those of the Banco Central do Brasil.

Abstract

Fixed income options contain substantial information on the price of interest rate volatility risk. In this paper, we ask if those options will provide information related to other moments of the objective distribution of interest rates. Based on a dynamic term structure model, we find that interest rate options are useful for the identification of interest rate quantiles. A three-factor model with stochastic volatility is adopted and its adequacy to estimate Value at Risk of zero coupon bonds is tested. We find significant difference on the quantitative assessment of risk when options are (or not) included in the estimation process of the dynamic model. Statistical backtests indicate that bond estimated risk is clearly more adequate when options are adopted, although not yet completely satisfactory.

Keywords: Dynamic term structure models, Value at risk, Back-testing procedures, Feller processes.

JEL: C13, G12, G13.

^{*}We thank comments and suggestions from seminar participants at the Sixth Brazilian Meeting of Finance, and XXVIII Brazilian Meeting of Econometrics. The first author acknowledges support from CNPq-Brazil.

[†]Graduate School of Economics, Getulio Vargas Foundation. e-mail: calmeida@fgv.br

[‡]Research Department, Central Bank of Brazil. e-mail: jose.valentim@bcb.gov.br

1 Introduction

It is undeniable that options contain invaluable information on investors preferences and beliefs. Since the work of Breeden and Litzenberger (1978), a large number of researchers have used options to extract Arrow-Debreu prices for a variety of applications in financial economics (see for instance, Rubinstein (1994), Jackwerth and Rubinstein (1996), Ait Sahalia and Lo (1998, 2000), and Jackwerth (2000)).

More recently, some authors have adopted joint datasets of options and underlying assets to better identify risk premium factors in dynamic arbitrage-free models¹. In such cases, the non-linear richer structure of option payoffs helps to econometrically identify the risk neutral dynamics of underlying assets. A better identification of risk neutral dynamics translates into more precise risk premia dynamics, suggesting that options data in the estimation of a dynamic model decrease the chances of mispricing risks.

Motivated by the idea above, in this paper, we analyze if interest rate options will capture more general probabilistic properties of the objective distribution of interest rates other than its conditional mean. In particular, we ask how helpful **interest rate options** are to determine the **quantiles of the distribution** of interest rates. Knowledge of these quantities can be specially important to assess interest rate risk, implying that our empirical results might be of importance to risk managers and portfolio managers.

In order to perform our tests, based on a dataset of bonds and interest rate options, we estimate two versions of a three-factor Cox et al. (1985) model (hereafter CIR model). The first adopts only bonds data (*bond version*), while the second includes bonds and options data (*option version*) on the estimation process. The multi-factor CIR model was chosen due to its ability to generate conditional probabilities with strong potential to depart from normality (non-central chi-square transition probability). In addition, the stochastic volatility implied by the three dynamic factors increases model ability to react to changes in conditional volatilities of interest rates.

We adopt Value at Risk (VaR) as a metric to analyze the dynamic term structure model². VaR for different confidence levels and time-frequencies is estimated. Its

²Since the Bank of International Settlements (BIS) accord proposed in 1996, regulated banks are required to report VaR and also to control their levels of capital based on VaR. In addition, most financial institutions maintain a daily VaR control on their portfolios (see Duffie and Pan (2001)). However, despite being a very popular risk measure adopted in the financial industry, VaR is not a coherent measure of risk (see Artzner et al. (1999)), which means not preserving subadditivity. On the other hand, in a recent paper Garcia et al. (2007) show that proper conditioning information

¹This is, for instance, the case of Pan (2002) and Eraker (2004), who estimate stochastic volatility jump-diffusion processes based on joint options and equities data to analyze jump and volatility risk premium. See also Chernov and Ghysels (2000) and Johanes et al. (2007) for other papers based on equities data. On a fixed income context, Almeida et al. (2006) show that affine models estimated with joint bonds and interest rate options better predict excess bond returns than models estimated based on only bonds data. Almeida and Vicente (2006) and Joslin (2007) adopt joint datasets of fixed income options and interest rates to correctly identify interest rate volatility risk premium.

statistical accuracy is verified based on tests that control the expected number of violations (Kupiec (1995) and Seiler (2006)) and tests for the independence of violations (Christoffersen (1998) and Ljung-Box (1978)). Considering the number of VaR violations, the *bond version* clearly overestimates risk. On the other hand, the performance of the *option version* is comparable to that of two popular benchmarks, namely, two historical simulations based on respectively 125 and 250 observations in a moving-window. In what regards independence tests, both versions of the model perform well but with performances clearly attributed to distinct reasons. The *option version* provides acceptable results when tested via Christoffersen's (1998) or Ljung-Box's (1978) statistics. On its turn, the *bond version* presents even better results on the very same tests, but to the extent that it generates an unacceptably small number of violations. Such small number of violations would, at first, invalidate its use as a risk management tool.

Results reported above indicate that interest rate options aggregate relevant information for the process of interest rate risk management. The implications here will be important for both capital allocation and internal risk control purposes. For instance, overestimation of risk directly implies an excessive capital allocation as collateral for trades. It may also mislead possible analysis of relative performance of traders ³.

Papers related to our work include Ait Sahalia and Lo (2000), and Egorov et al. (2006). Ait Sahalia and Lo (2000) propose an alternative way to estimate VaR, what they call *economic VaR*, which consists in obtaining the quantiles of the risk neutral distribution of returns extracted from option prices. Our approach consists in combining flavors of traditional VaR and economic VaR, in the sense that we estimate VaR under the objective probability measure but making use of information coming from option prices to estimate the dynamic model. Egorov et al. (2006) test the ability of affine models to forecast out-of-sample conditional probability densities of bond yields. Note that while we include options on the estimation process to test their importance on interest rate quantile forecasting, Egorov et al. (2006) adopt only bonds data to estimate the dynamic affine models on their forecasting exercises.

The rest of the paper is organized as follows. Section 2 describes the dataset adopted. Section 3 presents a theoretical description of the dynamic term structure model implemented. Section 4 introduces the VaR measure and all statistical backtesting procedures adopted. On Section 5, the results on the implementation of the CIR models are detailed and a comparison between the two versions is performed. Section 6 offers concluding remarks.

may restore VaR subadditivity.

³Consider when the VaR of a particular instrument is overestimated. In this case, risk managers could incorrectly conclude that fixed income traders buying that product are violating required risk limits. Relative performance of traders operating in distinct markets would also be biased in cases like that.

2 Data and Market Description

We adopt data on bonds and interest rate options from one of the largest fixed income markets among all emerging economies, the Brazilian market. This particular data can potentially offer interesting insights due to at least two reasons. First, the payoff structure of its interest rate option is rather appropriate to analyze how volatility expectations may affect bond risk estimation. In this market, a call option gives the right to cap the accumulated short-term rate between its trade and expiration date. Therefore, it represents a bet on the expectation of the short-rate path directly determining a value for the *expected volatility* for this short-rate path⁴. A second reason comes from an econometric point: In emerging markets, volatility changes due to macroeconomic and political events usually happen in a much higher frequency than in developed markets. Thus, using options data from emerging economies we might better econometrically identify the transmission channel from volatility information to the probability distribution of interest rates.

In the next two subsections we describe the above mentioned market and its corresponding interest rate instruments.

2.1 ID-Futures and Reference Bonds

The One-Day Inter Bank Deposit Future Contract (ID-Future) with maturity T is a future contract whose underlying asset is the accumulated daily ID rate⁵ capitalized between the trading time t ($t \leq T$) and T. The contract size corresponds to R\$ 100,000.00 (one hundred thousand Brazilian Reals) discounted by the accumulated rate negotiated between the buyer and the seller of the contract.

This contract is very similar to a zero coupon bond, except that it pays margin adjustments every day. Each daily cash flow is the difference between the settlement price⁶ on the current day and the settlement price on the day before corrected by the ID rate of the day before.

The Brazilian Mercantile and Futures Exchange (BM&F) is the entity that offers the ID-Future. The number of authorized contract-maturity months is fixed by BM&F (on average, there are about twenty authorized contract-maturity months for each day but only around ten are liquid). Contract-maturity months are the first four months subsequent to the month in which a trade has been made and, after that, the months that initiate each following quarter. Expiration date is the first business day of the contract-maturity month.

Corresponding to each ID-future there is a reference bond. Reference bonds are zero coupon bonds whose yields are equal to the accumulated daily ID rate implicit

⁴It will work like a usual U.S. cap on a swap, except that this swap would have a unique cash flow, paid at the maturity of the option.

⁵The ID rate is the average one-day inter bank borrowing/lending rate, calculated by CETIP (Central of Custody and Financial Settlement of Securities) every workday. The ID rate is expressed in effective rate per annum, based on 252 business-days.

⁶The settlement price at time t of an ID-Future with maturity T is equal to R 100,000.00 discounted by its closing price quotation.

in the settlement price of a corresponding ID-future (with the same maturity). We will adopt these reference bonds in our study as shall be seen in Section 2.3.

2.2 ID Index and its Option Market

The ID index (IDI) is defined as the accumulated ID rate. If we associate the continuously-compounded ID rate to the short term rate r_t then

$$IDI_t = IDI_0 \cdot e^{\int_0^t r_u du}.$$
 (1)

This index, computed on every workday by BM&F, has been fixed to the value of 100000 points in January 2, 1997, and has actually been resettled to its initial value a couple of times, most recently in January 2, 2003.

An IDI option with time of maturity T is an European option where the underlying asset is the IDI and whose payoff depends on IDI_T . When the strike is K, the payoff of an IDI option is $L_c(T) = (IDI_T - K)^+$ for a call and $L_p(T) = (K - IDI_T)^+$ for a put.

BM&F is also the entity that provides the IDI call options. Strike prices (expressed in index points) and the number of authorized contract-maturity months are established by BM&F. Contract-maturity months can happen to be any month, and the expiration date is the first business day of the maturity month. Usually, there are 30 authorized series within each day, from which about a third are liquid.

2.3 Data

Data consists on time series of yields of ID-Futures for all different liquid maturities, and values of IDI options for different strikes and maturities. The data covers the period from August 09, 2004 to August 06, 2007.

BM&F maintains a daily historical database with the price and number of trades of every ID-Future and IDI option that have been traded in any day. According to Section 2.1, a reference bond is a zero coupon bond with the same maturity and settlement price of an ID-future. We adopt reference bond yields with fixed times to maturity of 1, 63, 126, 189, 252, and 378 days⁷. We also adopt an at-the-money IDI call with time to maturity of 95 days. The prices of these options were obtained via an interpolation based on Black's implied volatilities⁸.

After excluding weekends, holidays, and no-trade workdays, there is a total of 741 yields for each bond, and prices for at-the-money IDI call options.

⁷With the ID-Future database and a time series of ID interest rates, it is straightforward to estimate, by cubic interpolation, reference bonds interest rates for fixed maturities, and for all trading days.

⁸Our procedure is similar to that adopted to calculate VIX implied volatilities from S&P 500 index options for hypothetical at-the-money short-maturity (21 days) options.

The Model 3

Uncertainty in the economy is characterized by a filtered probability space $(\Omega, (\mathcal{F}_t)_{t\geq 0}, \mathcal{F}, \mathbb{P})$ where $(\mathcal{F}_t)_{t\geq 0}$ is a filtration generated by a standard N-dimensional Brownian motion $W^{\mathbb{P}} = (W_1^{\mathbb{P}}, \ldots, W_N^{\mathbb{P}})$ defined on $(\Omega, \mathcal{F}, \mathbb{P})$ (see Duffie (2001)). We assume the existence of a pricing measure \mathbb{Q} under which discounted security prices are martingales with respect to $(\mathcal{F}_t)_{t>0}$.

A multi-factor CIR model directly represents the short-term rate r(t):

$$r_t = \phi_0 + \sum_{n=1}^{N} X_n(t),$$
(2)

where ϕ_0 is a constant and the dynamics of X_n is given by

1

$$dX_n(t) = \kappa_n \left(\theta_n - X_n(t)\right) dt + \sigma_n \sqrt{X_n(t)} dW_n^{\mathbb{Q}}(t), \quad n = 1, \dots, N,$$
(3)

where $W^{\mathbb{Q}} = (W_1^{\mathbb{Q}}, \dots, W_N^{\mathbb{Q}})$ represents an N-dimensional Brownian motion under \mathbb{Q} , and κ_n , θ_n and σ_n represent positive constants satisfying Feller's condition that $2\kappa_n\theta_n > \sigma_n^2$ for all n.

Compatible with the studies by Cox et al. (1985) and Dai and Singleton (2000), we assume a simple functional form for the market price of risk process $\lambda^X(t) =$ $(\lambda_1^X(t), \ldots, \lambda_N^X(t))$, proportional to the instantaneous volatilities of the latent variables⁹:

$$\lambda_n^X(t) = \frac{\lambda_n}{\sigma_n} \sqrt{X_n(t)}, \quad n = 1, \dots, N.$$
(4)

The connection between martingale probability measure \mathbb{Q} and objective probability measure \mathbb{P} is obtained via Girsanov's Theorem

$$\mathrm{d}W_n^{\mathbb{P}}(t) = \mathrm{d}W_n^{\mathbb{Q}}(t) - \lambda_n^X(t)\mathrm{d}t.$$
 (5)

In fact, substituing (5) in (3) we obtain the dynamics of X_n under the objective probability measure:

$$dX_n(t) = \overline{\kappa}_n \left(\overline{\theta}_n - X_n(t)\right) dt + \sigma_n \sqrt{X_n(t)} dW_n^{\mathbb{P}}(t), \quad n = 1, \dots, N,$$
(6)

where $\overline{\kappa}_n = \kappa_n - \lambda_n$ and $\overline{\theta}_n = \frac{\kappa_n \theta_n}{\kappa_n - \lambda_n}$. The probability density of X_n at time T under \mathbb{Q} , conditional on its value at the current time t, is given by (see Brigo and Mercurio (2001)):

$$f_{X_n(T)|X_n(t)}(x) = c_n f_{\chi^2(\nu_n, q_n)}(c_n x),$$
(7)

 $^{^{9}}$ Recently Cheredito et al. (2007) have proposed a functional form for the market prices of affine models that generate more general conditional expectations under the objective probability measure. However, as we are working with independent CIR models the gain with their specification in principle would be small. In addition, by specifying a richer class of models we would be favoring the option version since in this case, econometric identification becomes harder.

where

$$c_n = \frac{4\kappa_n}{\sigma_n^2 \left(1 - e^{-\kappa_n (T-t)}\right)},$$
$$\nu_n = \frac{4\kappa_n \theta_n}{\sigma_n^2},$$
$$q_n = c_n X_n(t) e^{-\kappa_n (T-t)},$$

and $f_{\chi^2(\nu,q)}(\cdot)$ is the density function of a noncentral chi-square variable with ν degrees of freedom and non-centrality parameter q.

3.1 Bond Prices

The proposed model is in the class of affine term structure models (Duffie and Kan (1996))¹⁰. The price of a zero coupon bond is derived in Cox et al. (1985) under the single-factor case and in Brigo and Mercurio (2001), under the multi-factor case¹¹:

$$P(t,T) = e^{A(t,T) + B(t,T)'X_t},$$
(8)

where

$$A(t,T) = -\phi_0 \tau + \sum_{n=1}^{N} \frac{2\kappa_n \theta_n}{\sigma_n^2} \log\left(\frac{2\gamma_n e^{\frac{(\kappa_n + \gamma_n)\tau}{2}}}{2\gamma_n + (\kappa_n + \gamma_n) \left(e^{\tau\gamma_n} - 1\right)}\right),\tag{9}$$

 $\gamma_n = \sqrt{\kappa_n^2 + 2\sigma_n^2}, B(t,T)$ is a column vector with

$$B_n(t,T) = \frac{2\left(e^{\tau\gamma_n} - 1\right)}{2\gamma_n + (\kappa_n + \gamma_n)\left(e^{\tau\gamma_n} - 1\right)},\tag{10}$$

in the n_{th} position, and P(t,T) denotes the time t price of a zero coupon bond paying one monetary unit at time T.

3.2 IDI Option Prices

An IDI option is an interest rate asian $option^{12}$ whose payoff is a path-dependent function of the instantaneous short-term rate. Theoretical pricing of such options was provided by Longstaff (1995), Leblanc and Scaillet (1998), and Dassios and Nagaradjasarma (2003) under single factor interest rate models, and by Chacko and Das (2002) under general affine models.

In this section, we propose an alternative way of pricing these options under our multi-factor CIR model, which consists in an efficient implementation of the Laplace

¹⁰It is interesting to note that affine models have been frequently adopted in empirical fixed income studies. See, for instance, Dai and Singleton (2000, 2002), and Duffee (2002), among many others.

¹¹See also Jagannathan et al. (2003).

 $^{^{12}}$ See Shreve (2004) for the definition and examples of asian options.

transform method of Chacko and Das (2002) via a smart numerical procedure proposed by Abatt and Whitt (1995).

Denote by c(t,T) the time t price of a call option on the IDI index, with time to maturity T, and strike price K. Let $Y(t,T) = \int_t^T r_u du$. Then

$$c(t,T) = E_t^{\mathbb{Q}} \left[e^{-Y(t,T)} L_c(T) \right]$$

$$= E_t^{\mathbb{Q}} \left[e^{Y(0,t)} - K e^{-Y(t,T)} \right]$$

$$= IDI_t E_t^{\mathbb{Q}} \left[\left(1 - \frac{K}{IDI_T} \right)^+ \right]$$

$$= \int_{y \ge \log \frac{K}{IDI_t}} (IDI_t - K e^{-y}) f_{Y|\mathcal{F}_t}(y) dy,$$
(11)

where $f_{Y|\mathcal{F}_t}(y)$ is the probability density of $Y(t,T)|\mathcal{F}_t$. In order to obtain the price c(t,T) it is necessary that we know the conditional distribution of Y(t,T) under \mathbb{Q} . When r_t is a Gaussian process $Y|\mathcal{F}_t$ is normally distributed, and by using simple properties of normal distributions a closed-form formula for the option price can be promptly obtained. Considering the case of a non-central χ^2 distribution where there is no closed-form formula for $f_{Y|\mathcal{F}_t}$ (and neither for the option price), one can still calculate the Laplace Transform of $Y(t,T)|\mathcal{F}_t$

$$\mathcal{L}(Y|\mathcal{F}_t)(s) = e^{\zeta \phi_{\tau}} \prod_{n=1}^{N} \mathcal{L}(Y_n|\mathcal{F}_t)(s), \qquad (12)$$

where $\mathcal{L}(Y_n|\mathcal{F}_t)(s) = E_t^{\mathbb{Q}}\left[e^{-sY_n}\right]$ is the Laplace Transform of $Y_n(t,T) = \int_t^T X_n(u) du$ that is given by¹³

$$\mathcal{L}\left(Y_{n}|\mathcal{F}_{t}\right)\left(s\right) = \left[\frac{2\tilde{\gamma}_{n}\mathrm{e}^{\frac{(\kappa_{n}+\tilde{\gamma}_{n})\tau}{2}}}{2\tilde{\gamma}_{n}+(\kappa_{n}+\tilde{\gamma}_{n})\left(\mathrm{e}^{\tau\tilde{\gamma}_{n}}-1\right)}\right]^{\frac{2\kappa_{n}\theta_{n}}{\sigma_{n}^{2}}} \cdot \mathrm{e}^{\frac{2\left(\mathrm{e}^{\tau\tilde{\gamma}_{n}}-1\right)}{2\tilde{\gamma}_{n}+(\kappa_{n}+\tilde{\gamma}_{n})\left(\mathrm{e}^{\tau\tilde{\gamma}_{n}}-1\right)}},$$

with $\tilde{\gamma}_n = \tilde{\gamma}_n(s) = \sqrt{\kappa_n^2 + 2\sigma_n^2 s}$.

It should be clear at this point that searching for efficient numerical procedures for inversions of Laplace transforms becomes central to solve our pricing problem. In this work, we decided to adopt and implement the Abate and Whitt (1995) method due to its precision under the CIR model and to its small processing-time, a fundamental factor for an efficient implementation of our dynamic model¹⁴.

Observe that after inverting the Laplace transform (Equation (12)), in principle we would need to numerically integrate $(IDI_t - Ke^{-y}) f_{Y|\mathcal{F}_t}(y)$ on the interval

¹³The Laplace Transform of $Y_n(t,T)$ is just the time t bond price maturing at T when short term rate follows a one-dimensional CIR process with parameters $(\kappa_n, s\theta_n, \sqrt{s\sigma_n})$ starting from sr_t .

¹⁴Nagaradjasarma (2003) reviews the main literature approach to the problem of pricing interest rate asian options with the CIR model.

 $\left[\log \frac{K}{IDI_t}, +\infty\right)$ (see Equation (11)). Nevertheless, Dassios and Nagaradjasarma (2003) provide a useful lemma where they show that the call price can be computed in a single step:

Lemma 1 Considering $\mu \geq 0$, denote by $\mathcal{G}(s,\mu)$ the inverse Laplace transform of

$$\frac{E_t^{\mathbb{Q}}\left(e^{-(\mu+s)Y(t,T)}\right)}{s} = \frac{\mathcal{L}\left(Y|\mathcal{F}_t\right)(\mu+s)}{s}$$

with respect to s > 0. Hence

$$c(t,T) = K\mathcal{G}\left(\log\frac{K}{IDI_t}, 1\right) - IDI_t\mathcal{G}\left(\log\frac{K}{IDI_t}, 0\right) - KP(t,T) + IDI_t.$$
 (13)

Proof: See Dassios and Nagaradjasarma (2003).

We make direct use of their lemma to speed up our IDI option pricing procedure.

4 Measuring Market Risk

4.1 Value at Risk

It is fundamental for a financial institution to perform an active control of its portfolio risk. Among a number of risk measures available, Value at Risk (VaR) has become the most influential one¹⁵. Despite its documented drawbacks¹⁶ it is largely adopted by financial institutions as a tool to control risk, and by regulatory institutions considering capital requirements to cover market risk.

VaR is usually defined as the loss that is exceeded with some given probability, α , over a given horizon. If we denote by M_t the value of a portfolio at time t, then this definition can be translated to

$$\mathbb{P}[M_{t+HP} - M_t \le VaR_{t,HP}(\alpha) | \mathcal{F}_t] = \alpha, \qquad \alpha \in [0,1],$$

where $VaR_{t,HP}(\alpha)$ is the portfolio's VaR at time t for the horizon HP with confidence level $1 - \alpha$.

Certainly, the widespread use of VaR-based risk management models results from the fact that it is a risk metric easy to interpret. Note, however, that the estimation process of VaR when the probability distribution of M_{t+HP} is not known in closed-form, usually constitutes a task demanding high computational time. On the other hand, whenever that probability distribution is known, this task can be tremendously simplified, as in the case of a normal M_{t+HP} :

 $^{^{15}}$ For an overview of VaR see Duffie and Pan (2001).

¹⁶VaR is not a sub-additive measure of risk. For instance, Kerkhof and Melenberg (2004) show that for regulatory purposes, expected shortfall, which is a coherent measure of risk (Artzner et al. (1999)), produces better results than VaR. On the other hand, Garcia et al. (2007) indicate that using appropriate conditioning variables usually is enough to restore VaR sub-additivity.

$$VaR_{t,HP}(\alpha) = M_t - \mu \left(M_{t+HP} \right) - \sigma \left(M_{t+HP} \right) \Phi^{-1}(\alpha)$$

where $\mu(M_{t+HP})$ is the mean of M_{t+HP} , $\sigma(M_{t+HP})$ is the standard deviation of M_{t+HP} and $\Phi(\cdot)$ is the normal cumulative distribution function.

Unfortunately under our model, the distribution of M_{t+HP} is not known in closedform, and as shown below we will make use of simulation techniques to estimate VaR.

4.2 Our experiment with VaR

In order to test the influence of option prices on the VaR estimation of fixed income instruments, we compute the VaR for zero coupon bonds with times to maturity of six and twelve months, respectively. We evaluate the VaR for two different horizons, 1-day and 10-day, and for four different confidence levels, 90%, 95%, 97.5%, and 99%, which are the VaR parameters usually adopted by market participants and regulatory institutions.

VaR risk measures are computed for each version of the dynamic model, the *bond* version, and the option version. We adopt a Monte Carlo Simulation, where simulated paths are obtained by using the fact that $X_n(t + HP)|X_n(t)$ is a multiple of a noncentral chi-square distribution (see Equation (7)). In order to generate random numbers chosen from the noncentral chi-square distribution we use a standard procedure: We first generate random values drawn from a uniform distribution on the unit interval. Then invert a noncentral chi-square cumulative distribution function evaluated at the previously obtained values. For each zero-coupon bond (6-month, 12-moth), a total of 20.000 random paths for its price process were generated using the Antithetic Variable Technique (see Glasserman (2003)).

4.3 The Accuracy of a VaR Model

Under each version of the CIR model, we verify the accuracy of VaR estimation via backtesting procedures. While there is a large number of backtesting methods to deal with validation of VaR models, we concentrate in particular on three important tests proposed respectively by Kupiec (1995), Christoffersen (1998) and Seiler (2006) (see Appendix A for details).

An accurate VaR model must jointly satisfied two properties (see Campbell (2005)). First, the *unconditional coverage property* i.e., number of violations¹⁷ is on average equal one minus VaR confidence level. Second the *independence property*, i.e., previous violations have no impact on the probability of futures violations. The Kupiec test verifies only the former while Christoffersen's approach tests the latter.

The Kupiec and Christoffersen tests are the tests most widely adopted by market practitioners, but they work only within single-period forecasting (1-day VaR). Un-

 $^{^{17}\}mathrm{A}$ violation occurs when profit and losses (P&L) in a day is lower than VaR

der the case of a 10-day VaR, it is necessary to use a more elaborated test that will comprise dependence among VaR violations. At this point, Seiler's (2006) method allowed us to test the unconditional coverage property for VaR horizon greater than one day.

Another important point to discuss is how general each test is when analyzing independence of VaR violations. For instance, Christoffersen's test considers only independence between successive days (probability of violating tomorrow's VaR depends on whether or not today's VaR was violated). However, there are innumerous ways for independence to fail¹⁸. In order to offer a meaningful complement to Christoffersen's test, we also examine dependence of violations up to lag 10 with the Ljung-Box (1978) test.

5 Empirical Results

In order to evaluate the importance of options on the estimation of future interest rate quantiles, we adopt the three-factor CIR model introduced in Section 3. The model is estimated based on two distinct strategies. The first strategy (bond version) uses only ID-Futures, while the second (option version) includes both ID-Futures and IDI calls in the estimation process. The estimation technique adopted here is based on the Maximum Likelihood procedure proposed by Chen and Scott (1993). When implementing the *bond version* latent factors are obtained from ID reference bonds with maturities of 1, 126 and 252 days, while remaining bonds are priced under assumption of i.i.d. Gaussian errors. The option version uses the same information set on ID reference bond yields adopted by the bond version, but in addition it prices the Black implied volatility of a 95-day maturity at-the-money call under assumption of Gaussian pricing errors. Technical details regarding the estimation process are described in the Appendix B. Table 1 presents parameters values under the *bond* and *option versions*. Standard deviations are obtained by the BHHH method¹⁹. All parameters whose ratio column presents bold values are significant at a 95% confidence level.

Figure 1 shows the historical evolution of the ID reference bond yields with maturities of 1, 126 and 256 days. In the beginning of the sample yields are increasing and the term structure is upward sloping (long-term rates higher than short-term rates). After July of 2005 yields decline over time and the shape of the term structure changes to downward sloping due to an improvement in the Brazilian economic conditions in recent years. Figure 2 show that both dynamic versions of the model keep the pricing errors at small levels²⁰. Figure 3 presents the time series of the instantaneous implied volatility of the short-term rate under the two versions of the

¹⁸For instance, the likelihood of a violation tomorrow can depend on a violation happening a week ago.

¹⁹See Davidson and MacKinnon (1993).

²⁰The *bond version* presents errors of less than 20 bps, while the *option version* presents slightly higher errors but still less than 30 bps for most of the time series. Note that errors are smaller under both versions in most recent periods, during the year of 2007.

model²¹. Note that volatility is much higher for the model without options, during the whole sample period. This overestimation of volatility will be one of the main factors contributing to the overestimation of VaR by the *bond version* of the model.

We estimate, for each model version, 1- and 10-day VaR's of zero-coupon bonds with time to maturities of 6- and 12- months, between August of 2004 and August of 2007. On each day, the present value of the portfolio is $M_t = P(t, t + T)$ with T = 0.5 or 1 years and its value at the end of the holding period is $M_{t+HP} =$ P(t + HP, t + T + HP) with HP = 1 or 10 days²². Figures 4 and 5 present the time series of the 95% VaR for 1- and 10- day VaR's, and the corresponding P&L for both zero coupon bonds. Qualitatively analyzing the pictures, we note that with a time series of 740 observations, for the 1-day VaR, we could expect on average around 5% of the period (about 37 observations) to have the P&L value crossing the VaR value. Observing Figure 4 we see that VaR for the one year bond was crossed 29 times under the option version, but only 8 times under the bond version. This is a first indication that the model without options would be overestimating VaR.

Table 2 confirms with formal tests the qualitative results described above. It represents the Kupiec tests with a size of 5% (type I error) for 1- and 10-day VaR's estimated based on four different confidence levels (90%, 95%, 97.5% and 99%). These are usually adopted values, both by regulatory institutions as well as by investment banks. Kupiec test for 10-day VaR were carry out ignoring dependence of violations. As explained in Appendix B it is equivalent to a more conservative test (a higher type I error). Each cell of this table presents the number of VaR violations observed. The last column shows the number of VaR violations that we have to observe to avoid rejection of the model at a 95% confidence level. We also present the number of violations when VaR is estimated by a Historical Simulation (HS) with respectively 125 or 250 days in a moving-window. HS is a very common method for the estimation of VaR adopted by market practioners. Undoubtedly, it is the simplest method to compute VaR. The aim of comparing quantile forecasts of the dynamic model to HS is to show that the CIR model provides results which are trustable according to a established benchmark. In other words, that the dynamic model elected to study the contribution of options on VaR estimation is not a spurious model.

The option version clearly outperforms the bond version in terms of unconditional coverage property: The bond version in fact consistently overestimates risk. If the bond version was adopted for capital allocation purposes it could be really demanding much more capital than the necessary to cover the risk of bond portfolios. On the other hand, the option version seems not to capture very well the 1-day quantiles for the 6-month bond and the 10-day quantiles for the 1-year bond. In the

²¹The instantaneous implied volatility of the short-term rate is given by $\sqrt{\sigma_1^2 X_1(t) + \sigma_2^2 X_2(t) + \sigma_3^2 X(t)}$.

²²We could fix the future value as $M_{t+HP} = P(t + HP, t + T)$. But with this convention we have to correct the present value over the holding period to calculate P&L of a portfolio. Since it does not add any important information related to the quantile forecast, we opt to use the simpler convention described above.

former case this version overestimates risk while in the latter it underestimates risk. For a total of 16 tests, the *bond version* is not rejected in only 1 test while the *option version* is not rejected in 8 tests. It is interesting to note that the acceptance rate of the *option version* is similar to the one obtained by the two historical simulation benchmarks, which are not rejected in respectively 9 times for the 125 days-window HS, and 10 times for the 250 days-window HS.

Table 3 presents Seiler's test statistic for a 10-day VaR, and for both considered bonds. When the test size is 5%, a model is not rejected if Seiler's test statistic is lower than 1.96. Seiler's test is a simple way to take into account dependence due to overlapping forecasting horizons. Observing Figure 5 we can see that the option version generates some clustered violations. This is a sign for existence of temporal dependence between observations. Note that the acceptance rates of all models are greater when we use Seiler's test. This should be expected since under dependence assumptions we have less information to test model's performance. Dependence makes an effect which is equivalent to a decrease in sample size 23 . Formally, Seiler's test has a low statistical power²⁴. Notwithstanding the tremendous improvement in acceptance rate of the bond version, when we jointly analyze 1-day (Table 2) and 10-day (Table 3) containing VaR backtesting results, the option version still outperforms the bond version (the bond version is accepted in 7 tests while the option version is accepted in 9 tests). Summarizing, when we use the most conservative test (Kupiec's test) the option version strongly outperforms the bond version, while when we adopt an appropriate test for multiple period dependence but that presents low power (Seiler's test), the option version still outperforms, but only by a mild advantage.

Moving from the analysis of unconditional coverage property to the independence property we first examine the results of Christoffersen's test. Table 4 reports Christoffersen's test statistic for a test size of 5%. A model is not rejected if the test statistic is lower than 3.84. The *bond version* is statistically accepted in 14 tests whereas the *option version* in 13 tests. In addition, both dynamic versions outperform historical simulations which do not show dependence of violations in 6 tests (125 days-window) and 11 tests (250 days-windows). It is not surprising that the *bond version* performs extremely well in independence tests. Such good performance is deceiving since it is due to a bad characteristic of the *bond version*: It presents an extremely low number of violations, usually under the lower critical value of the Kupiec test. This fact directly implies a very small probability that it ends up exhibiting clustered violations. Indeed, from a practical point of view, the *bond version* should already have been discarded due to its tremendously weak performance in unconditional coverage tests.

 $^{^{23}}$ We can easily translate Seiler's test statistic in terms of number of violations. For example, if we consider the 6-month bond and a test size of 2.5%, the critical values are around 0 and 38 violations (the exact critical values depend on the tested model, but they do not vary much), while Kupiec's critical values are 11 and 27 violations.

 $^{^{24}}$ Low statistical power is a common feature on all multi-period backtesting procedures that adopt small samples (see Dowd (2007) and Seiler (2006)).

Table 5 presents the Ljung-Box test statistic for a test considering an absence of serial correlation in the hit sequence²⁵ of VaR's of 6- and 12- month bonds. We verify whether a group of autocorrelations between lags 1 and 10 (for the 1-day VaR) and between lags 10 and 19 (for the 10-day VaR) are statistically different from zero. A model is not rejected if the test statistic is lower than 18.31. Here again the important analysis is the comparison between *option version* and the corresponding historical simulation benchmarks since the performance of the *bond version* will be biased by its too small number of VaR violations. The *option version* performs well being statistically accepted in 9 out of 16 tests. On the order hand, historical simulation seems to have some kind of problem with clustered violations. In fact, under both historical simulation methods violations are statistically not autocorrelated in only 5 out of 16 cases.

In summary, it appears that options indeed contain information that improve the ability of the dynamic term structure model to estimate VaR. Further analysis should be done in future research by considering models that accommodate the existence of jumps in data.

6 Conclusion

In this paper we test if interest rate options contain useful information that could help on the econometric identification of the quantiles of interest rate distributions. Identification of these quantiles should be useful for risk and portfolio management purposes. Adopting a three-factor CIR dynamic term structure model, we compare the performance of a version estimated with only bonds data (bond version) to a version estimated based on both bonds and options data (option version). While the bond version strongly overestimates risk (formally measured by a Kupiec statistical backtest), the *option version* demonstrates to be more adequate, presenting a performance comparable to historical simulation benchmarks. Tests of independence between violations (Christoffersen (1998) and Ljung-Box (1978)) confirm that the option version performs better than the historical simulation benchmarks (although the bond version also performs well in these tests due to its inadequately small number of VaR violations). Our results complement an existing literature that identifies risk premia based on the use of option data within dynamic models. Indeed, we show that interest rate options also contain information related to higher moments of interest rates that allow for a dynamic model to better estimate interest rates quantiles. These results suggest that banks and other financial institutions might consider interesting and possibly useful to perform tests with integrated datasets on linear and non-linear interest rate instruments in order to better manage their interest rate risks.

 $^{^{25}}$ The hit sequence is a time series of binary variables that indicates at each time if a violation has occurred or not. See Appendix A for more details.

References

- [1] Abate, J. and W. Whitt (1995). Numerical Inversion of Laplace Transforms of Probability Distributions. ORSA Journal on Computing, 7, 1, p. 36-43.
- [2] Ait Sahalia Y. and A.W. Lo (1998). Nonparametric Estimation of State-Price Densities Implicit in Financial Asset Prices. *Journal of Finance*, 2, 499-547.
- [3] Ait Sahalia Y. and A.W. Lo (2000). Nonparametric Risk Management and Implied Risk Aversion. *Journal of Econometrics*, **94**, 9-51.
- [4] Almeida C.I.R. J. Graveline and S. Joslin (2006). Do Options Contain Information About Excess Bond Returns? Working Paper, Stanford Graduate School of Business.
- [5] Almeida C.I.R and J.V.M. Vicente (2006). Identifying Volatility Risk Premia from Fixed Income Asian Options. Working Paper, Graduate School of Economics, Getulio Vargas Foundation.
- [6] Artzner P., F. Delbaen, J-M Eber, and D. Heath (1999). Coherent Measures of Risk. Mathematical Finance, 9, 203-228.
- [7] Breeden D.T. and R.H. Litzenberger (1978). Prices of State-Contingent Claims Implicit in Option Prices. Journal of Business, 51, 4, 621-651.
- [8] Brigo D. and F. Mercurio (2001). Interest Rate Models: Theory and Practice, Springer Verlag.
- [9] Campbell, S. (2005). A Review of Backtesting and Backtesting Procedures. Finance and Economics Discussion Series, 21, Board of Governors of the Federal Reserve System (U.S.)
- [10] Chen R.R. and L. Scott (1993). Maximum Likelihood Estimation for a Multifactor Equilibrium Model of the Term Structure of Interest Rates. *Journal of Fixed Income*, 3, 14-31.
- [11] Chacko G. and S. Das (2002). Pricing Interest Rate Derivatives: A Gen- eral Approach. *Review of Financial Studies*, 15, 1, 195-241.
- [12] Cheridito P., D. Filipovic, and R. Kimmel (2007). Market Price of Risk Specifications for Affine Models: Theory and Evidence. *Journal of Financial Economics*, 83, 1, 123-170.
- [13] Chernov M. and E. Ghysels (2000). A Study Towards a Unified Approach to the Joint Estimation of Objective and Risk Neutral Measures for the Purpose of Options Valuation. *Journal of Financial Economics*, 56, 407-458.
- [14] Christoffersen P. (1998). Evaluating Interval Forecasts. International Economic Review, 39, 841-862.

- [15] Cox J. C., J.E. Ingersoll and S.A. Ross (1985). A Theory of the Term Structure of Interest Rates. *Econometrica*, 53, 385-407.
- [16] Dai Q. and K. Singleton (2000). Specification Analysis of Affine Term Structure Models. Journal of Finance, LV, 5, 1943-1977.
- [17] Dai Q. and K. Singleton (2002). Expectation Puzzles, Time-Varying Risk Premia, and Affine Models of the Term Structure. *Journal of Financial Economics*, 63, 415-441.
- [18] Dassios A. and J. Nagaradjasarma (2003). Pricing Asian Options On Interest Rates in the CIR Model. Working Paper, Department of Statistics, London School of Economics.
- [19] Davidson R. and J.G. MacKinnon (1993). Estimation and Inference in Econometrics, Oxford University Press.
- [20] Dowd, K.(2007). Validating Multiple-Period Density Forecasting Models, Journal of Forecasting, 26 (4), 251-270.
- [21] Duffee G. R. (2002). Term Premia and Interest Rates Forecasts in Affine Models. Journal of Finance, 57, 405-443.
- [22] Duffie D. (2001). Dynamic Asset Pricing Theory, Princeton University Press.
- [23] Duffie D. and R. Kan (1996). A Yield Factor Model of Interest Rates. Mathematical Finance, Vol. 6, 4, 379-406.
- [24] Duffie D. and J. Pan (2001). An Overview of Value at Risk, Journal of Derivatives, 4, 3, 7-49.
- [25] Egorov A.V., Y. Hong, and H. Li (2006). Validating Forecasts of the Joint Probability Density of Bond Yields: can Affine Models Beat the Random Walk? *Journal of Econometrics*, **135**, 255-284.
- [26] Eraker B. (2004). Do Stock Prices and Volatility Jump? Reconciling Evidence from Spot and Option Prices. *Journal of Finance*, **59**, **3**, 1367-1404.
- [27] Garcia R., E. Renault, and G. Tsafack (2007). Proper Conditioning for Coherent VaR in Portfolio Management. forthcoming at *Management Science*.
- [28] Glasserman P. (2003). Monte Carlo Methods in Financial Engineering, Springer Verlag.
- [29] Jackwerth J.C. (2000). Recovering Risk Aversion from Option Prices and Realized Returns. *Review of Financial Studies*, 13, 433-451.
- [30] Jackwerth J.C. and M. Rubinstein (1996). Recovering Probability Distributions from Contemporary Security Prices. Journal of Finance, 51, 1611-1631.

- [31] Johannes M., N. Polson, and J. Stroud (2007). Optimal Filtering of Jump-Diffusions: Extracting Latent States from Asset Prices. forthcoming at *Review* of Financial Studies.
- [32] Joslin S. (2007). Pricing and Hedging Volatility Risk in Fixed Income Markets. Working Paper, Sloan School of Business, MIT.
- [33] Kerkhof J. and B. Melenberg (2004). Backtesting for Risk-based Regulatory Capital, Journal of Banking and Finance, 28, 8, 1845-1865.
- [34] Kupiec P. (1995). Techniques for Verifying the Accuracy of Risk Measurement Models. Journal of Derivatives, 3, 73-84.
- [35] Leblanc B. and O. Scaillet (1998). Path Dependent Options on Yields in the Affine Term Structure Model. *Finance and Stochastics*, 2, 349-367.
- [36] Ljung, G. M. and G. E. P. Box (1978). On a Measure of Lack of Fit in Time Series Models. *Biometrika*, 65, 297-303.
- [37] Nagaradjasarma J. (2003). Path-dependent Functionals of Constant Elasticity of Variance and Related Processes: Distributional Results and Applications in Finance, Ph. D Thesis, London School of Economics.
- [38] Pan J. (2002). The Jump-Risk Premia Implicit in Options: Evidence from an Integrated Time-Series Study. Journal of Financial Economics, 63, 3-50.
- [39] Rubinstein M. (1994). Implied Binomial Trees. Journal of Finance, 49, 771-818.
- [40] Seiler, D. (2006) Backtesting Multiple-Period Forecasting Models with Application to Credit Exposure Models, Master Thesis, University of Zurich.
- [41] Shreve S. (2004). Stochastic Calculus for Finance II: Continuous-Time Models, Springer Finance Series.

Appendix A - Backtesting Procedures

In this appendix we describe the backtesting procedures proposed by Kupiec (1995), Christoffersen (1998) and Seiler (2006), as well as the Portmanteau test developed by Ljung-Box (1978).

Suppose that we have a time series of VaRs with confidence levels of $1 - \alpha$ and a time series of profits and losses (P&L) on a portfolio over a fixed time interval. A violation occurs when P&L is lower than VaR. Each variable $I_t(\alpha)$ in the hit sequence is equal to zero if there is no violation at time t or equal to one if there is a violation at time t, viz:

$$I_t(\alpha) = \begin{cases} 1 & \text{if } P\&L_t \leq VaR_{t-HP,t} \\ 0 & \text{else.} \end{cases}$$

First we consider the single-period case (1-day ahead quantile forecasting). Christoffersen (1998) points out that the problem of determining the accuracy of a VaR model is equivalent to the problem of determining whether the hit sequence satisfies the following two properties:

- 1. Unconditional Coverage Property, which means that the average number of violations is statistically equal to the expected one. Formally $\mathbb{P}[I_{t+1}(\alpha) = 1 | \mathcal{F}_t] = \alpha$.
- 2. Independence Property, which means that violations are independently distributed. In other words, the history of VaR violations does not contain information about future violations. Formally $I_t(\alpha)$ and $I_{t+k}(\alpha)$ are independent for all t and $k \geq 1$.

The test developed by Kupiec (1995) examines only the unconditional coverage while Christoffersen (1998) considers both the unconditional coverage and independence. The number of violations observed in a sample of size L is

$$N_L(\alpha) = \sum_{t=1}^L I_t(\alpha).$$

If the model is accurate, N_L must present a binomial distribution. Using the Likelihood-Ratio test, the Kupiec's test statistic takes the form

$$2\ln\left(\left(\frac{1-\alpha}{1-\hat{\alpha}}\right)^{L-N_L(\alpha)}\left(\frac{\alpha}{\hat{\alpha}}\right)^{N_L(\alpha)}\right) \sim \chi^2(1), \quad \text{as} \ L \to \infty,$$

where $\hat{\alpha} = N_L(\alpha)/L$ and $\chi^2(\nu)$ stands for a chi-squared distribution with ν degrees of freedom.

The Kupiec test provides a necessary condition to classify a VaR model as adequate. But, not considering the arrival times of violations, it does not exclude models that do not satisfy the independence property. In other words, the Kupiec test can accept a model that creates successive violation clustering. In order to solve this problem, Christoffersen (1998) proposed a Markov test that takes into account the independence property. Within his test, if the probability of a violation in the current period has no impact on the probability of violation in the next period, then it must hold that

$$\frac{L_{10}}{L_{00} + L_{10}} = \frac{L_{11}}{L_{01} + L_{11}}$$

where L_{ij} is the number of observations of I_t with value *i* followed by *j*, *i*, *j* = 0, 1. Again, the test statistic is given by the Likelihood-Ratio test:

$$2\ln\left(\frac{(1-\pi_{01})^{L_{00}}\pi_{01}^{L_{01}}(1-\pi_{11})^{L_{10}}\pi_{11}^{L_{11}}}{(1-\pi)^{L_{00}+L_{10}}\pi^{L_{01}+L_{11}}}\right) \sim \chi^{2}(1), \quad \text{as} \ L \to \infty,$$
(14)

where $\pi_{ij} = \frac{L_{ij}}{\sum_j L_{ij}}$ and $\pi = \frac{L_{01}+L_{11}}{L}$. Note that this test does not depend on the true coverage value α , and thus, only tests the independence property. Indeed, Christoffersen (1998) also presents a test which simultaneously examines the unconditional coverage and the independence properties. We do not use this joint test because it does not disentangle which property has been violated.

Christoffersen's test considers only dependence from day to day, what implies that the independence property is not fully tested. In order to examine the existence of dependence with a time lag greater than one period, we can use the Ljung-Box test (see Ljung and Box (1978)). If $\hat{\gamma}_i$ is the empirical autocorrelation of order *i*, to test $\gamma_i = 0$ for the first *K* autocorrelations we can use the following statistic

$$L(L+2)\sum_{i=1}^{K}\frac{\hat{\gamma}_i^2}{L-i} \sim \chi^2(K), \quad \text{as} \ L \to \infty.$$
(15)

In order to validate the accuracy of a 10-day VaR we have to adjust the independence property, because the quantile forecasts are subject to common shocks. This can be done by requiring that $I_t(\alpha)$ and $I_{t+k}(\alpha)$ are independent for all t and $k \geq 10$. This fact complicates the accuracy problem since the variables I_t are not presumed to be i.i.d. There are different ways to handle the dependence of lag lower than 10 (see Dowd (2007) and Seiler (2006)). The first alternative is ignoring dependence. Although it can appear to be a naive choice, ignoring dependence gives valuable information since it is equivalent to implementing a very conservative test²⁶. The problem is that we can reject "good" models. In others words, under this alternative probably the type I error is higher than the true type I error. Seiler (2006) and Dowd (2007) propose different tests that take into account dependence. Dowd (2007) uses a bootstrapping approach to yield an i.i.d. resample. On the other hand, Seiler's test considers that the model under analysis captures the true autocorrelations of

²⁶The correlation between $I_t(\alpha)$ and $I_{t+k}(\alpha)$ for k < 10 are expected to be positive. Thus, the variance of N_L when ignoring dependence is lower than the variance when correlations are taken into account. Therefore the rejection region is larger if dependence is ignored.

lag lower than 10. Thus, based on an ARMA process, the dependence structure can be estimated from the hit sequence observations. If L is large enough, we have

$$N_L(\alpha) \sim \mathcal{N}(L\alpha, LA),$$

where \mathcal{N} represents a normal distribution and the correlation matrix A is estimated using only the hit sequences $I_t(\alpha)$ and $I_t(0.5)$ (see Seiler (2006) for details about this estimation procedure)²⁷.

The adjusted independence property can be validated using the test in (14) with the number of "00", "01", "10" and "11" in the hit sequence counted from 10 to 10 days, that is

$$L_{ij} = \# \{ 2 \le t \le L | I_t(\alpha) = i, I_{t+10}(\alpha) = j \}$$
 for $i, j = 0, 1$.

Finally, to test autocorrelation with a time lag greater than one period we use the Ljung-Box test (15) with the summation extending from i = 10 to i = K + 9.

 $^{^{27}}$ We also experimented with the Bonferroni approach (see Dowd (2007)) to solve the problem of dependence, but the power of the resulting test was very low.

Appendix B - Maximum Likelihood Estimation

On this work, we adopt the Maximum Likelihood estimation procedure proposed by Chen and Scott (1993). We observe the following reference ID bonds yields through time: $rb_t(1)$, $rb_t(63)$, $rb_t(126)$, $rb_t(189)$, $rb_t(252)$, and $rb_t(378)$. Let rb represents the $H \times 7$ matrix containing these ID bonds yields for the whole time series of Hpoints. Assume that model parameters are represented by vector ϕ and that the difference between times t-1 and t is Δt . From Equation (8), the relation between the yield of a reference ID bond with maturity τ and the state variables at time t is

$$R(t,\tau,\phi) = \phi_0 - \frac{A(\tau,\phi)}{\tau} - \frac{B(\tau,\phi)'}{\tau}X(t),$$
(16)

where $A(\tau, \phi) = \sum_{n=1}^{N} \log A_n(t, \tau)$, $B(\tau, \phi) = -(B_1(\tau, \phi), \dots, B_N(\tau, \phi))'$ and $X(t) = (X_1(t), \dots, X_N(t))'$. In accordance with the empirical term structure literature, we fix N = 3 and assume that the yields of the reference ID bond with maturities 1, 126 and 252 days are observed without error. As the state vector is three-dimensional, knowledge of functions $A(\tau, \phi)$ and $B(\tau, \phi)$ allows us to solve a linear system to obtain the values of the state vector at each time t:

$$rb_{t}(1) = \phi_{0} - \frac{A(1,\phi)}{1} - \frac{B(1,\phi)'}{1}X(t),$$

$$rb_{t}(126) = \phi_{0} - \frac{A(126,\phi)}{126} - \frac{B(126,\phi)'}{126}X(t) \text{ and } (17)$$

$$rb_{t}(252) = \phi_{0} - \frac{A(252,\phi)}{252} - \frac{B(252,\phi)'}{252}X(t).$$

For the reference ID bond with maturities 63, 189 and 378 days, we assume observation with gaussian errors u_t uncorrelated along time:

$$rb_{t}(63) = \phi_{0} - \frac{A(63,\phi)}{63} - \frac{B(63,\phi)'}{63}X(t) + u_{t}(63),$$

$$rb_{t}(189) = \phi_{0} - \frac{A(189,\phi)}{189} - \frac{B(189,\phi)'}{189}X(t) + u_{t}(189),$$

$$rb_{t}(378) = \phi_{0} - \frac{A(378,\phi)}{378} - \frac{B(378,\phi)'}{378}X(t) + u_{t}(378) \text{ and}$$
(18)

When options are took account in the estimation procedure, in addition to yields errors, we have to consider options errors defined by

$$u_t^{\text{call}} = c_t - cs_t, \tag{19}$$

where cs_t is the observed Black volatility for the call in the sample at time t and c_t is the model Black volatility (see Section 3.2) to the same call at time t.

After extracting the corresponding state vector at the vector of parameters ϕ , we can write the log-likelihood function of the reference ID bond yields as

$$L(rb, \phi) = \sum_{t=2}^{H} \log p(X(t)|X(t-1); \phi) - (20)$$

-(H-1) log |jac| - $\frac{H-1}{2} \log |\Omega| - \frac{1}{2} \sum_{t=2}^{H} u_t' \Omega^{-1} u_t,$

where:

1.
$$jac = \begin{bmatrix} -\frac{B(1,\phi)'}{1} \\ -\frac{B(126,\phi)'}{126} \\ -\frac{B(252,\phi)'}{252} \end{bmatrix};$$

- 2. Ω represents the covariance matrix for u_t , estimated using the sample covariance matrix of the u_t 's implied by the extracted state vector along time;
- 3. $p(X(t)|X(t-1); \phi)$ is the transition probability density from X(t-1) to X(t) in the real world (that is, under the measure \mathbb{P}). Since as the dynamics of X in the real world is also a Feller process (see Equation (6)) and the X_n 's are independents we have

$$p(X(t)|X(t-1);\phi) = \prod_{n=1}^{3} f_{X_n(t)|X_n(t-1)}(x) \bigg|_{x=X_n(t)},$$

with $f_{X_n(t)|X_n(t-1)}(\cdot)$ given by Equation (7) changing κ_n by $\overline{\kappa}_n$ and θ_n by $\overline{\theta}_n$.

4. $u'_t = [u_t(63) \ u_t(189) \ u_t(378)]$ when we don't use options in the estimation procedure and $u'_t = [u_t(63) \ u_t(189) \ u_t(378) \ u_t^{\text{call}}]$ when we use.

Our final objective is to estimate the vector of parameters ϕ which maximizes function $L(rb, \phi)$. In order to try to avoid possible local minima we use several different starting values and search for the optimal point by making use of the Nelder-Mead Simplex algorithm for non-linear functions optimization (implemented in the MATLAB *fminsearch* function) and the gradient-based optimization method (implemented in the MATLAB *fminunc* function).

Parameter	Bond V	ersion	Option	Version
	Value	Value Std Error	Value	Value Std Error
κ_1	11.1819	29.94	27.9618	26.83
κ_2	0.0003	0.30	0.0002	7.42
κ_3	2.0311	29.37	2.8889	19.79
θ_1	0.0291	37.06	0.0342	23.39
$ heta_2$	4.7485	2.45	5.1643	34.02
$ heta_3$	0.0430	40.35	0.0487	32.90
σ_1	0.1507	27.86	0.1367	14.84
σ_2	0.0518	36.81	0.0409	26.71
σ_3	0.1228	31.65	0.0650	9.38
λ_1	-14.0298	2.34	-22.5605	4.93
λ_2	-6.1960	1.32	-8.6856	2.60
λ_3	0.0296	0.00	0.037	0.00
ϕ_0	0	-	0	-

Table 1: Parameters values and standard errors.

This table presents parameters values and standard errors for both versions of the dynamic model. The model was estimated by Maximum Likelihood adopting the methodology proposed by Chen and Scott (1993). For the *bond version*, the 1-, 126-, and 252-days maturity ID reference bond were priced exactly, and the other bonds were priced with i.i.d. Gaussian errors. For the *option version*, the 1-, 126-, and 252-days maturity ID reference bond were priced exactly, and the other bonds and the Black volatility of the at-the-money IDI call maturing in 95 days were priced with i.i.d. Gaussian errors. Standard errors were obtained by the BHHH method. Bold value means that the parameter is significant at a 95% confidence level.

	Vinioa	haidnu	[59, 90]	[26, 49]	[11, 27]	[3, 13]		Vioa	Daidnu	[58, 89]	[26, 48]	[11, 27]	[3, 13]
		HS 250	59	27	11	6				58	26	21	18
	12-months zero coupon bond	HS 125	99	40	20	11		12-months zero coupon bond	Bond Option HS 125 HS 250	94	60	38	28
ıR	nonths zer	Bond Option	56	29	17	10	aR	nonths ze	Option	101	26	51	32
<u>1-day VaR</u>	12-m	Bond	15	∞	9	S	10-day VaR	12-m	Bond	40	19	7	n
	bond	HS 250	50	22	10	4	,	bond	HS 250	46	18	17	13
	6-month zero coupon bond	HS 125	59	32	19	11		6-month zero coupon bond	Bond Option HS 125 HS 250	67	55	42	29
	nonth zero	Option	16	11	7	J		nonth zero	Option	60	41	21	7
	6-m	Bond	9	2	-	1		6-m	Bond	6	-	0	0
Confidoneo	U anala	SIDVOL	90%	95%	97.5%	99%	Confidence		SIAVAL	90%	95%	97.5%	99%

Table 2: Number of VaR violations in the Kupiec test.

This table presents the number of VaR violations for the 6- and 12-month zero coupon bonds. A VaR violation occurs when P&L in a day is lower than the estimated VaR for this day. VaR was estimated for two horizon period (1 and 10 days) and four confidence levels (90%, 95%, 97.5% and 99%). The columns represent the test statistics for bond version, option version and historical simulations with 125 and 250 scenarios. The last column represents the Kupiec critical values under a 5% type I error. Bold values means that the model pass Kupiec validation test.

Confidence Levels	6-n	nonth zer	o coupon	bond			
	Bond	Option	HS 125	HS 250			
90%	2.94	0.59	0.29	1.16			
95%	2.38	0.29	1.28	1.15			
97.5%	1.81	0.26	2.42	0.12			
99%	1.23	0.05	3.75	0.88			
Confidence Levels	12-month zero coupon bond						
	Bond	Option	HS 125	HS 250			
90%	1.79	1.52	1.07	0.75			
95%	1.39	3.16	1.75	0.77			
97.5%	1.33	3.92	2.18	0.29			
99%	0.86	5.07	3.88	1.97			

Table 3: Seiler's test statistic for a 10-day VaR.

This table presents the Seiler test statistic for 10-day quantile forecast (10day VaR) of 6- and 12-month bonds. Seiler test takes in account dependence between successive VaR violations. VaR was estimated for four different confidence levels (90%, 95%, 97.5% and 99%). The columns represent the test statistics for *bond version*, *option version* and historical simulations with 125 and 250 scenarios, respectively. Under a 5% type I error, a model is not rejected if Seiler's test statistic is lower than 1.96. Bold values means that the model is not rejected in Seiler validation test.

	puod noduc	HS 125 HS 250	13.22 5.81	0.37 3.14	0.33 2.08	0.33 0.10		puoq uodno	HS 125 HS 250	8.33 4.13	12.03 2.35	8.48 0.72	1.61 0.51
	12-month zero coupon bond	Option HS	5.17 13	2.35 0	0.80 0	0.27 0		12-month zero coupon bond	Option HS	5.29 8	3.82 15	0.22 8	2.69 1
VaR	12-n	Bond	0.62	0.18	0.10	0.07	r VaR	12-n	Bond	0.73	1.03	0.14	0.03
1-day VaR	bond	HS 250 Bond	10.82	5.23	2.43	0.04	10-day VaR	bond	HS 125 HS 250 Bond Option	9.67	0.56	0.48	0.29
	6-month zero coupon bond	HS 125	5.81	10.20	2.87	0.33		6-month zero coupon bond	HS 125	30.49	25.73	11.68	14.05
	nonth zero	Bond Option	0.87	2.08	0.13	0.07		nonth zero	Bond Option	11.77	1.06	1.26	0.14
	6-n	Bond	0.10	0.01	0.00	0.00		6-m	Bond	0.23	0.00	ı	I
Confidoneo	L avola	TEAD	30%	95%	97.5%	39%	Confidence	L audiance -	Tevels	90%	95%	97.5%	39%

Table 4: Christoffersen's test statistic.

is lower than 3.84. Bold values means that the model is not rejected in Christoffersen VaR was estimated for 1 and 10 days horizons and for confidence levels of 90%, 95%, 97.5%, and 99%. The hit sequence is equal to one if there is a violation and zero otherwise. Christoffersen test examines the independence of violations. The columns represent the test statistics for bond version, option version and historical simulations with 125 and 250 scenarios. A dash entry means that is impossible to apply Christoffersen test (because $L_{01} = L_{10} = L_{11} = 0$). Under a 5% type I error, a model is not rejected if the test statistic This table presents Christoffersen test statistic for the hit sequence of VaR of both bonds. validation test.

Confidence				1-day	1-day VaR			
	0-n	nonth zero	6-month zero coupon bond	bond	12-n	nonth zer	12-month zero coupon bond	bond
TEVELS	Bond	Option	Option HS 125	HS 250	Bond	Bond Option HS 125	HS 125	HS 250
30%	0.51	35.44	13.71	24.52	18.19	15.08	32.56	24.29
95%	0.06	14.51	44.19	36.19	40.28	10.59	15.02	47.76
97.5%	0.01	14.14	27.45	29.58	38.54	13.65	28.13	44.64
%66	0.01	0.35	5.99	135.48	56.77	44.62	14.60	39.07
Confidence				10-da	10-day VaR			
U amola	6-n	nonth zero	6-month zero coupon bond	bond	12-n	nonth zer	12-month zero coupon bond	bond
Tevels	Bond	Option	Bond $Option$ HS 125 HS 250	HS 250	Bond	Option	Bond Option HS 125	HS 250
30%	1.21	90.85	180.37	51.75	11.82	27.79	206.21	70.33
95%	0.01	55.55	180.83	1.90	9.83	22.75	70.06	23.96
97.5%	1	20.61	56.82	1.57	0.73	6.21	23.44	5.87
%66	1	0.73	53.64	0.99	0.13	16.61	6.39	1.58

Table 5: Ljung-Box test statistic.

99%. The hit sequence is equal to one if there is a violation and zero otherwise. Ljung-Box lag of one (for the 1-day VaR) or ten (for the 10-day VaR). The columns represent the I error, a model is not rejected if the test statistic is lower than 18.31. Bold values means This table presents Ljung-Box test statistic for the hit sequence of VaR of both bonds. VaR was estimated for 1 and 10 days horizons and for confidence levels of 90%, 95%, 97.5% and test examines the absence of serial correlation for the first ten autocorrelations after time test statistics for bond version, option version and historical simulations with 125 and 250 scenarios. A dash entry means that is impossible to apply Ljung-Box test. Under a 5% type that the model is not rejected in Ljung-Box validation test.

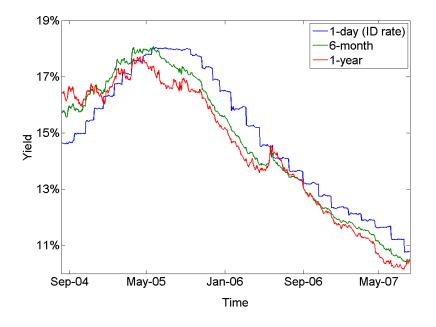


Figure 1: The term structure of Brazilian interest rates. This figure contains time series of the ID reference bond yields with time to maturity of 1-, 126-, and 252-day between August 9, 2004 and August 6, 2007. ID reference bonds are zero coupon bonds obtained by cubic interpolation from observed ID-Future rates.

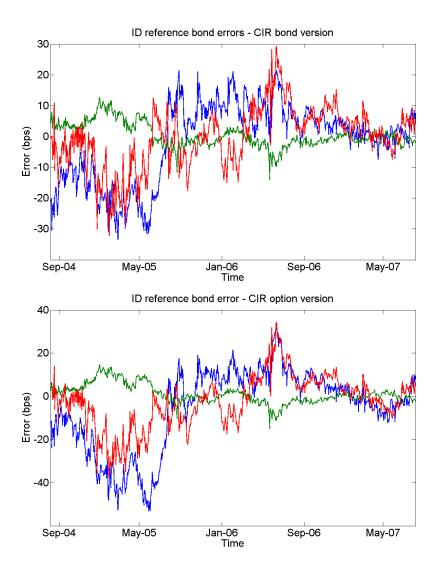


Figure 2: Pricing errors for yields observed with error. This figure contains the time series, between August 9, 2004 and August 6, 2007, for the residuals of yields priced with error. Time to maturity of those particular yields were 63, 189, and 378 days. Error terms were estimated under the assumption of i.i.d. Gaussian distributions.

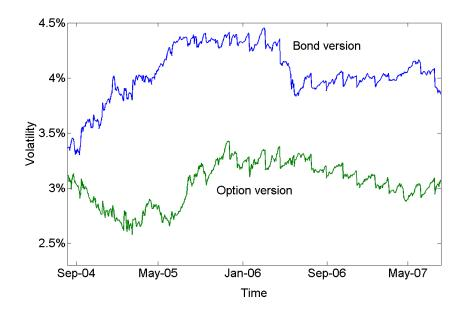


Figure 3: The instantaneous volatility of the short-term rate. This figure contains the instantaneous volatility of the short-term interest rate implied by each model version, between August 9, 2004 and August 6, 2007. The instantaneous implied volatility of short-term rate is given by $\sqrt{\sigma_1^2 X_1(t) + \sigma_2^2 X_2(t) + \sigma_3^2 X_3(t)}$.

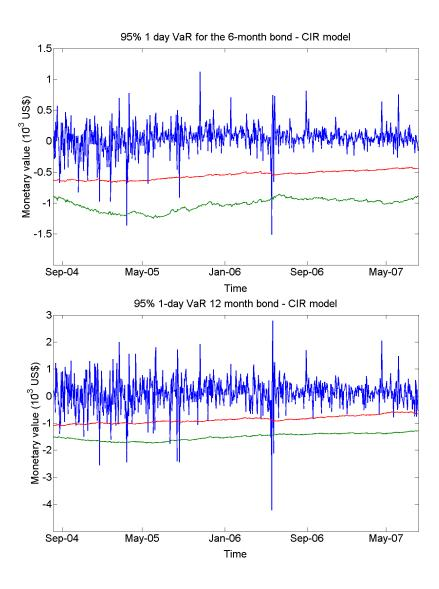


Figure 4: P&L and 95% 1-day VaR for zero coupon-bonds. This figure shows the time series of 95% 1-day VaR and P&L for Brazilian zero coupon bonds between August, 2004 and August, 2007. VaR were estimated using both versions of the dynamic term structure model. The top panel presents the evolution of the VaR for the 6-month bond and the bottom panel presents the evolution of VaR for the 12-month bond.

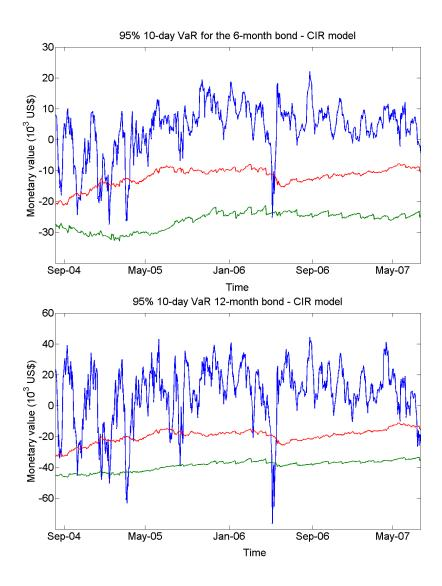


Figure 5: P&L and 95% 10-day VaR for zero coupon-bonds. This figure shows the time series of 95% 10-day VaR and P&L for Brazilian zero coupon bonds between August, 2004 and August, 2007. VaR were estimated using both versions of the dynamic term structure model. The top panel presents the evolution of the VaR for the 6-month bond and the bottom panel presents the evolution of VaR for the 12-month bond.

Banco Central do Brasil

Trabalhos para Discussão

Os Trabalhos para Discussão podem ser acessados na internet, no formato PDF, no endereço: http://www.bc.gov.br

Working Paper Series

Working Papers in PDF format can be downloaded from: http://www.bc.gov.br

1	Implementing Inflation Targeting in Brazil Joel Bogdanski, Alexandre Antonio Tombini and Sérgio Ribeiro da Costa Werlang	Jul/2000
2	Política Monetária e Supervisão do Sistema Financeiro Nacional no Banco Central do Brasil Eduardo Lundberg	Jul/2000
	Monetary Policy and Banking Supervision Functions on the Central Bank <i>Eduardo Lundberg</i>	Jul/2000
3	Private Sector Participation: a Theoretical Justification of the Brazilian Position <i>Sérgio Ribeiro da Costa Werlang</i>	Jul/2000
4	An Information Theory Approach to the Aggregation of Log-Linear Models <i>Pedro H. Albuquerque</i>	Jul/2000
5	The Pass-Through from Depreciation to Inflation: a Panel Study Ilan Goldfajn and Sérgio Ribeiro da Costa Werlang	Jul/2000
6	Optimal Interest Rate Rules in Inflation Targeting Frameworks José Alvaro Rodrigues Neto, Fabio Araújo and Marta Baltar J. Moreira	Jul/2000
7	Leading Indicators of Inflation for Brazil <i>Marcelle Chauvet</i>	Sep/2000
8	The Correlation Matrix of the Brazilian Central Bank's Standard Model for Interest Rate Market Risk <i>José Alvaro Rodrigues Neto</i>	Sep/2000
9	Estimating Exchange Market Pressure and Intervention Activity <i>Emanuel-Werner Kohlscheen</i>	Nov/2000
10	Análise do Financiamento Externo a uma Pequena Economia Aplicação da Teoria do Prêmio Monetário ao Caso Brasileiro: 1991–1998 Carlos Hamilton Vasconcelos Araújo e Renato Galvão Flôres Júnior	Mar/2001
11	A Note on the Efficient Estimation of Inflation in Brazil <i>Michael F. Bryan and Stephen G. Cecchetti</i>	Mar/2001
12	A Test of Competition in Brazilian Banking Márcio I. Nakane	Mar/2001

13	Modelos de Previsão de Insolvência Bancária no Brasil Marcio Magalhães Janot	Mar/2001
14	Evaluating Core Inflation Measures for Brazil Francisco Marcos Rodrigues Figueiredo	Mar/2001
15	Is It Worth Tracking Dollar/Real Implied Volatility? Sandro Canesso de Andrade and Benjamin Miranda Tabak	Mar/2001
16	Avaliação das Projeções do Modelo Estrutural do Banco Central do Brasil para a Taxa de Variação do IPCA Sergio Afonso Lago Alves	Mar/2001
	Evaluation of the Central Bank of Brazil Structural Model's Inflation Forecasts in an Inflation Targeting Framework <i>Sergio Afonso Lago Alves</i>	Jul/2001
17	Estimando o Produto Potencial Brasileiro: uma Abordagem de Função de Produção <i>Tito Nícias Teixeira da Silva Filho</i>	Abr/2001
	Estimating Brazilian Potential Output: a Production Function Approach <i>Tito Nícias Teixeira da Silva Filho</i>	Aug/2002
18	A Simple Model for Inflation Targeting in Brazil Paulo Springer de Freitas and Marcelo Kfoury Muinhos	Apr/2001
19	Uncovered Interest Parity with Fundamentals: a Brazilian Exchange Rate Forecast Model Marcelo Kfoury Muinhos, Paulo Springer de Freitas and Fabio Araújo	May/2001
20	Credit Channel without the LM Curve Victorio Y. T. Chu and Márcio I. Nakane	May/2001
21	Os Impactos Econômicos da CPMF: Teoria e Evidência <i>Pedro H. Albuquerque</i>	Jun/2001
22	Decentralized Portfolio Management Paulo Coutinho and Benjamin Miranda Tabak	Jun/2001
23	Os Efeitos da CPMF sobre a Intermediação Financeira Sérgio Mikio Koyama e Márcio I. Nakane	Jul/2001
24	Inflation Targeting in Brazil: Shocks, Backward-Looking Prices, and IMF Conditionality Joel Bogdanski, Paulo Springer de Freitas, Ilan Goldfajn and Alexandre Antonio Tombini	Aug/2001
25	Inflation Targeting in Brazil: Reviewing Two Years of Monetary Policy 1999/00 Pedro Fachada	Aug/2001
26	Inflation Targeting in an Open Financially Integrated Emerging Economy: the Case of Brazil Marcelo Kfoury Muinhos	Aug/2001
27	Complementaridade e Fungibilidade dos Fluxos de Capitais Internacionais Carlos Hamilton Vasconcelos Araújo e Renato Galvão Flôres Júnior	Set/2001

28	Regras Monetárias e Dinâmica Macroeconômica no Brasil: uma Abordagem de Expectativas Racionais <i>Marco Antonio Bonomo e Ricardo D. Brito</i>	Nov/2001
29	Using a Money Demand Model to Evaluate Monetary Policies in Brazil Pedro H. Albuquerque and Solange Gouvêa	Nov/2001
30	Testing the Expectations Hypothesis in the Brazilian Term Structure of Interest Rates <i>Benjamin Miranda Tabak and Sandro Canesso de Andrade</i>	Nov/2001
31	Algumas Considerações sobre a Sazonalidade no IPCA Francisco Marcos R. Figueiredo e Roberta Blass Staub	Nov/2001
32	Crises Cambiais e Ataques Especulativos no Brasil <i>Mauro Costa Miranda</i>	Nov/2001
33	Monetary Policy and Inflation in Brazil (1975-2000): a VAR Estimation André Minella	Nov/2001
34	Constrained Discretion and Collective Action Problems: Reflections on the Resolution of International Financial Crises <i>Arminio Fraga and Daniel Luiz Gleizer</i>	Nov/2001
35	Uma Definição Operacional de Estabilidade de Preços <i>Tito Nícias Teixeira da Silva Filho</i>	Dez/2001
36	Can Emerging Markets Float? Should They Inflation Target? <i>Barry Eichengreen</i>	Feb/2002
37	Monetary Policy in Brazil: Remarks on the Inflation Targeting Regime, Public Debt Management and Open Market Operations Luiz Fernando Figueiredo, Pedro Fachada and Sérgio Goldenstein	Mar/2002
38	Volatilidade Implícita e Antecipação de Eventos de <i>Stress</i> : um Teste para o Mercado Brasileiro <i>Frederico Pechir Gomes</i>	Mar/2002
39	Opções sobre Dólar Comercial e Expectativas a Respeito do Comportamento da Taxa de Câmbio <i>Paulo Castor de Castro</i>	Mar/2002
40	Speculative Attacks on Debts, Dollarization and Optimum Currency Areas <i>Aloisio Araujo and Márcia Leon</i>	Apr/2002
41	Mudanças de Regime no Câmbio Brasileiro Carlos Hamilton V. Araújo e Getúlio B. da Silveira Filho	Jun/2002
42	Modelo Estrutural com Setor Externo: Endogenização do Prêmio de Risco e do Câmbio Marcelo Kfoury Muinhos, Sérgio Afonso Lago Alves e Gil Riella	Jun/2002
43	The Effects of the Brazilian ADRs Program on Domestic Market Efficiency <i>Benjamin Miranda Tabak and Eduardo José Araújo Lima</i>	Jun/2002

44	Estrutura Competitiva, Produtividade Industrial e Liberação Comercial no Brasil Pedro Cavalcanti Ferreira e Osmani Teixeira de Carvalho Guillén	Jun/2002
45	Optimal Monetary Policy, Gains from Commitment, and Inflation Persistence <i>André Minella</i>	Aug/2002
46	The Determinants of Bank Interest Spread in Brazil Tarsila Segalla Afanasieff, Priscilla Maria Villa Lhacer and Márcio I. Nakane	Aug/2002
47	Indicadores Derivados de Agregados Monetários Fernando de Aquino Fonseca Neto e José Albuquerque Júnior	Set/2002
48	Should Government Smooth Exchange Rate Risk? Ilan Goldfajn and Marcos Antonio Silveira	Sep/2002
49	Desenvolvimento do Sistema Financeiro e Crescimento Econômico no Brasil: Evidências de Causalidade <i>Orlando Carneiro de Matos</i>	Set/2002
50	Macroeconomic Coordination and Inflation Targeting in a Two-Country Model Eui Jung Chang, Marcelo Kfoury Muinhos and Joanílio Rodolpho Teixeira	Sep/2002
51	Credit Channel with Sovereign Credit Risk: an Empirical Test <i>Victorio Yi Tson Chu</i>	Sep/2002
52	Generalized Hyperbolic Distributions and Brazilian Data José Fajardo and Aquiles Farias	Sep/2002
53	Inflation Targeting in Brazil: Lessons and Challenges André Minella, Paulo Springer de Freitas, Ilan Goldfajn and Marcelo Kfoury Muinhos	Nov/2002
54	Stock Returns and Volatility Benjamin Miranda Tabak and Solange Maria Guerra	Nov/2002
55	Componentes de Curto e Longo Prazo das Taxas de Juros no Brasil Carlos Hamilton Vasconcelos Araújo e Osmani Teixeira de Carvalho de Guillén	Nov/2002
56	Causality and Cointegration in Stock Markets: the Case of Latin America Benjamin Miranda Tabak and Eduardo José Araújo Lima	Dec/2002
57	As Leis de Falência: uma Abordagem Econômica Aloisio Araujo	Dez/2002
58	The Random Walk Hypothesis and the Behavior of Foreign Capital Portfolio Flows: the Brazilian Stock Market Case <i>Benjamin Miranda Tabak</i>	Dec/2002
59	Os Preços Administrados e a Inflação no Brasil Francisco Marcos R. Figueiredo e Thaís Porto Ferreira	Dez/2002
60	Delegated Portfolio Management Paulo Coutinho and Benjamin Miranda Tabak	Dec/2002

61	O Uso de Dados de Alta Freqüência na Estimação da Volatilidade e do Valor em Risco para o Ibovespa João Maurício de Souza Moreira e Eduardo Facó Lemgruber	Dez/2002
62	Taxa de Juros e Concentração Bancária no Brasil Eduardo Kiyoshi Tonooka e Sérgio Mikio Koyama	Fev/2003
63	Optimal Monetary Rules: the Case of Brazil Charles Lima de Almeida, Marco Aurélio Peres, Geraldo da Silva e Souza and Benjamin Miranda Tabak	Feb/2003
64	Medium-Size Macroeconomic Model for the Brazilian Economy Marcelo Kfoury Muinhos and Sergio Afonso Lago Alves	Feb/2003
65	On the Information Content of Oil Future Prices <i>Benjamin Miranda Tabak</i>	Feb/2003
66	A Taxa de Juros de Equilíbrio: uma Abordagem Múltipla Pedro Calhman de Miranda e Marcelo Kfoury Muinhos	Fev/2003
67	Avaliação de Métodos de Cálculo de Exigência de Capital para Risco de Mercado de Carteiras de Ações no Brasil Gustavo S. Araújo, João Maurício S. Moreira e Ricardo S. Maia Clemente	Fev/2003
68	Real Balances in the Utility Function: Evidence for Brazil Leonardo Soriano de Alencar and Márcio I. Nakane	Feb/2003
69	r-filters: a Hodrick-Prescott Filter Generalization Fabio Araújo, Marta Baltar Moreira Areosa and José Alvaro Rodrigues Neto	Feb/2003
70	Monetary Policy Surprises and the Brazilian Term Structure of Interest Rates <i>Benjamin Miranda Tabak</i>	Feb/2003
71	On Shadow-Prices of Banks in Real-Time Gross Settlement Systems <i>Rodrigo Penaloza</i>	Apr/2003
72	O Prêmio pela Maturidade na Estrutura a Termo das Taxas de Juros Brasileiras Ricardo Dias de Oliveira Brito, Angelo J. Mont'Alverne Duarte e Osmani Teixeira de C. Guillen	Maio/2003
73	Análise de Componentes Principais de Dados Funcionais – uma Aplicação às Estruturas a Termo de Taxas de Juros Getúlio Borges da Silveira e Octavio Bessada	Maio/2003
74	Aplicação do Modelo de Black, Derman & Toy à Precificação de Opções Sobre Títulos de Renda Fixa Octavio Manuel Bessada Lion, Carlos Alberto Nunes Cosenza e César das Neves	Maio/2003
75	Brazil's Financial System: Resilience to Shocks, no Currency Substitution, but Struggling to Promote Growth <i>Ilan Goldfajn, Katherine Hennings and Helio Mori</i>	Jun/2003

76	Inflation Targeting in Emerging Market Economies Arminio Fraga, Ilan Goldfajn and André Minella	Jun/2003
77	Inflation Targeting in Brazil: Constructing Credibility under Exchange Rate Volatility André Minella, Paulo Springer de Freitas, Ilan Goldfajn and Marcelo Kfoury Muinhos	Jul/2003
78	Contornando os Pressupostos de Black & Scholes: Aplicação do Modelo de Precificação de Opções de Duan no Mercado Brasileiro <i>Gustavo Silva Araújo, Claudio Henrique da Silveira Barbedo, Antonio</i> <i>Carlos Figueiredo, Eduardo Facó Lemgruber</i>	Out/2003
79	Inclusão do Decaimento Temporal na Metodologia Delta-Gama para o Cálculo do VaR de Carteiras Compradas em Opções no Brasil Claudio Henrique da Silveira Barbedo, Gustavo Silva Araújo, Eduardo Facó Lemgruber	Out/2003
80	Diferenças e Semelhanças entre Países da América Latina: uma Análise de <i>Markov Switching</i> para os Ciclos Econômicos de Brasil e Argentina Arnildo da Silva Correa	Out/2003
81	Bank Competition, Agency Costs and the Performance of the Monetary Policy Leonardo Soriano de Alencar and Márcio I. Nakane	Jan/2004
82	Carteiras de Opções: Avaliação de Metodologias de Exigência de Capital no Mercado Brasileiro Cláudio Henrique da Silveira Barbedo e Gustavo Silva Araújo	Mar/2004
83	Does Inflation Targeting Reduce Inflation? An Analysis for the OECD Industrial Countries <i>Thomas Y. Wu</i>	May/2004
84	Speculative Attacks on Debts and Optimum Currency Area: a Welfare Analysis Aloisio Araujo and Marcia Leon	May/2004
85	Risk Premia for Emerging Markets Bonds: Evidence from Brazilian Government Debt, 1996-2002 <i>André Soares Loureiro and Fernando de Holanda Barbosa</i>	May/2004
86	Identificação do Fator Estocástico de Descontos e Algumas Implicações sobre Testes de Modelos de Consumo Fabio Araujo e João Victor Issler	Maio/2004
87	Mercado de Crédito: uma Análise Econométrica dos Volumes de Crédito Total e Habitacional no Brasil Ana Carla Abrão Costa	Dez/2004
88	Ciclos Internacionais de Negócios: uma Análise de Mudança de Regime Markoviano para Brasil, Argentina e Estados Unidos Arnildo da Silva Correa e Ronald Otto Hillbrecht	Dez/2004
89	O Mercado de <i>Hedge</i> Cambial no Brasil: Reação das Instituições Financeiras a Intervenções do Banco Central Fernando N. de Oliveira	Dez/2004

90	Bank Privatization and Productivity: Evidence for Brazil Márcio I. Nakane and Daniela B. Weintraub	Dec/2004
91	Credit Risk Measurement and the Regulation of Bank Capital and Provision Requirements in Brazil – a Corporate Analysis <i>Ricardo Schechtman, Valéria Salomão Garcia, Sergio Mikio Koyama and</i> <i>Guilherme Cronemberger Parente</i>	Dec/2004
92	Steady-State Analysis of an Open Economy General Equilibrium Model for Brazil <i>Mirta Noemi Sataka Bugarin, Roberto de Goes Ellery Jr., Victor Gomes</i> <i>Silva, Marcelo Kfoury Muinhos</i>	Apr/2005
93	Avaliação de Modelos de Cálculo de Exigência de Capital para Risco Cambial Claudio H. da S. Barbedo, Gustavo S. Araújo, João Maurício S. Moreira e Ricardo S. Maia Clemente	Abr/2005
94	Simulação Histórica Filtrada: Incorporação da Volatilidade ao Modelo Histórico de Cálculo de Risco para Ativos Não-Lineares Claudio Henrique da Silveira Barbedo, Gustavo Silva Araújo e Eduardo Facó Lemgruber	Abr/2005
95	Comment on Market Discipline and Monetary Policy by Carl Walsh <i>Maurício S. Bugarin and Fábia A. de Carvalho</i>	Apr/2005
96	O que É Estratégia: uma Abordagem Multiparadigmática para a Disciplina Anthero de Moraes Meirelles	Ago/2005
97	Finance and the Business Cycle: a Kalman Filter Approach with Markov Switching Ryan A. Compton and Jose Ricardo da Costa e Silva	Aug/2005
98	Capital Flows Cycle: Stylized Facts and Empirical Evidences for Emerging Market Economies <i>Helio Mori e Marcelo Kfoury Muinhos</i>	Aug/2005
99	Adequação das Medidas de Valor em Risco na Formulação da Exigência de Capital para Estratégias de Opções no Mercado Brasileiro Gustavo Silva Araújo, Claudio Henrique da Silveira Barbedo,e Eduardo Facó Lemgruber	Set/2005
100	Targets and Inflation Dynamics Sergio A. L. Alves and Waldyr D. Areosa	Oct/2005
101	Comparing Equilibrium Real Interest Rates: Different Approaches to Measure Brazilian Rates <i>Marcelo Kfoury Muinhos and Márcio I. Nakane</i>	Mar/2006
102	Judicial Risk and Credit Market Performance: Micro Evidence from Brazilian Payroll Loans Ana Carla A. Costa and João M. P. de Mello	Apr/2006
103	The Effect of Adverse Supply Shocks on Monetary Policy and Output Maria da Glória D. S. Araújo, Mirta Bugarin, Marcelo Kfoury Muinhos and Jose Ricardo C. Silva	Apr/2006

104	Extração de Informação de Opções Cambiais no Brasil <i>Eui Jung Chang e Benjamin Miranda Tabak</i>	Abr/2006
105	Representing Roommate's Preferences with Symmetric Utilities José Alvaro Rodrigues Neto	Apr/2006
106	Testing Nonlinearities Between Brazilian Exchange Rates and Inflation Volatilities <i>Cristiane R. Albuquerque and Marcelo Portugal</i>	May/2006
107	Demand for Bank Services and Market Power in Brazilian Banking Márcio I. Nakane, Leonardo S. Alencar and Fabio Kanczuk	Jun/2006
108	O Efeito da Consignação em Folha nas Taxas de Juros dos Empréstimos Pessoais Eduardo A. S. Rodrigues, Victorio Chu, Leonardo S. Alencar e Tony Takeda	Jun/2006
109	The Recent Brazilian Disinflation Process and Costs <i>Alexandre A. Tombini and Sergio A. Lago Alves</i>	Jun/2006
110	Fatores de Risco e o Spread Bancário no Brasil Fernando G. Bignotto e Eduardo Augusto de Souza Rodrigues	Jul/2006
111	Avaliação de Modelos de Exigência de Capital para Risco de Mercado do Cupom Cambial Alan Cosme Rodrigues da Silva, João Maurício de Souza Moreira e Myrian Beatriz Eiras das Neves	Jul/2006
112	Interdependence and Contagion: an Analysis of Information Transmission in Latin America's Stock Markets <i>Angelo Marsiglia Fasolo</i>	Jul/2006
113	Investigação da Memória de Longo Prazo da Taxa de Câmbio no Brasil Sergio Rubens Stancato de Souza, Benjamin Miranda Tabak e Daniel O. Cajueiro	Ago/2006
114	The Inequality Channel of Monetary Transmission Marta Areosa and Waldyr Areosa	Aug/2006
115	Myopic Loss Aversion and House-Money Effect Overseas: an Experimental Approach José L. B. Fernandes, Juan Ignacio Peña and Benjamin M. Tabak	Sep/2006
116	Out-Of-The-Money Monte Carlo Simulation Option Pricing: the Join Use of Importance Sampling and Descriptive Sampling <i>Jaqueline Terra Moura Marins, Eduardo Saliby and Joséte Florencio dos</i> <i>Santos</i>	Sep/2006
117	An Analysis of Off-Site Supervision of Banks' Profitability, Risk and Capital Adequacy: a Portfolio Simulation Approach Applied to Brazilian Banks Theodore M. Barnhill, Marcos R. Souto and Benjamin M. Tabak	Sep/2006
118	Contagion, Bankruptcy and Social Welfare Analysis in a Financial Economy with Risk Regulation Constraint <i>Aloísio P. Araújo and José Valentim M. Vicente</i>	Oct/2006

119	A Central de Risco de Crédito no Brasil: uma Análise de Utilidade de Informação Ricardo Schechtman	Out/2006
120	Forecasting Interest Rates: an Application for Brazil Eduardo J. A. Lima, Felipe Luduvice and Benjamin M. Tabak	Oct/2006
121	The Role of Consumer's Risk Aversion on Price Rigidity Sergio A. Lago Alves and Mirta N. S. Bugarin	Nov/2006
122	Nonlinear Mechanisms of the Exchange Rate Pass-Through: a Phillips Curve Model With Threshold for Brazil Arnildo da Silva Correa and André Minella	Nov/2006
123	A Neoclassical Analysis of the Brazilian "Lost-Decades" Flávia Mourão Graminho	Nov/2006
124	The Dynamic Relations between Stock Prices and Exchange Rates: Evidence for Brazil <i>Benjamin M. Tabak</i>	Nov/2006
125	Herding Behavior by Equity Foreign Investors on Emerging Markets Barbara Alemanni and José Renato Haas Ornelas	Dec/2006
126	Risk Premium: Insights over the Threshold José L. B. Fernandes, Augusto Hasman and Juan Ignacio Peña	Dec/2006
127	Uma Investigação Baseada em Reamostragem sobre Requerimentos de Capital para Risco de Crédito no Brasil Ricardo Schechtman	Dec/2006
128	Term Structure Movements Implicit in Option Prices <i>Caio Ibsen R. Almeida and José Valentim M. Vicente</i>	Dec/2006
129	Brazil: Taming Inflation Expectations Afonso S. Bevilaqua, Mário Mesquita and André Minella	Jan/2007
130	The Role of Banks in the Brazilian Interbank Market: Does Bank Type Matter? <i>Daniel O. Cajueiro and Benjamin M. Tabak</i>	Jan/2007
131	Long-Range Dependence in Exchange Rates: the Case of the European Monetary System Sergio Rubens Stancato de Souza, Benjamin M. Tabak and Daniel O. Cajueiro	Mar/2007
132	Credit Risk Monte Carlo Simulation Using Simplified Creditmetrics' Model: the Joint Use of Importance Sampling and Descriptive Sampling <i>Jaqueline Terra Moura Marins and Eduardo Saliby</i>	Mar/2007
133	A New Proposal for Collection and Generation of Information on Financial Institutions' Risk: the Case of Derivatives <i>Gilneu F. A. Vivan and Benjamin M. Tabak</i>	Mar/2007
134	Amostragem Descritiva no Apreçamento de Opções Européias através de Simulação Monte Carlo: o Efeito da Dimensionalidade e da Probabilidade de Exercício no Ganho de Precisão Eduardo Saliby, Sergio Luiz Medeiros Proença de Gouvêa e Jaqueline Terra Moura Marins	Abr/2007

135	Evaluation of Default Risk for the Brazilian Banking Sector <i>Marcelo Y. Takami and Benjamin M. Tabak</i>	May/2007
136	Identifying Volatility Risk Premium from Fixed Income Asian Options Caio Ibsen R. Almeida and José Valentim M. Vicente	May/2007
137	Monetary Policy Design under Competing Models of Inflation Persistence Solange Gouvea e Abhijit Sen Gupta	May/2007
138	Forecasting Exchange Rate Density Using Parametric Models: the Case of Brazil <i>Marcos M. Abe, Eui J. Chang and Benjamin M. Tabak</i>	May/2007
139	Selection of Optimal Lag Length inCointegrated VAR Models with Weak Form of Common Cyclical Features Carlos Enrique Carrasco Gutiérrez, Reinaldo Castro Souza and Osmani Teixeira de Carvalho Guillén	Jun/2007
140	Inflation Targeting, Credibility and Confidence Crises Rafael Santos and Aloísio Araújo	Aug/2007
141	Forecasting Bonds Yields in the Brazilian Fixed income Market Jose Vicente and Benjamin M. Tabak	Aug/2007
142	Crises Análise da Coerência de Medidas de Risco no Mercado Brasileiro de Ações e Desenvolvimento de uma Metodologia Híbrida para o <i>Expected Shortfall</i> Alan Cosme Rodrigues da Silva, Eduardo Facó Lemgruber, José Alberto Rebello Baranowski e Renato da Silva Carvalho	Ago/2007
143	Price Rigidity in Brazil: Evidence from CPI Micro Data Solange Gouvea	Sep/2007
144	The Effect of Bid-Ask Prices on Brazilian Options Implied Volatility: a Case Study of Telemar Call Options <i>Claudio Henrique da Silveira Barbedo and Eduardo Facó Lemgruber</i>	Oct/2007
145	The Stability-Concentration Relationship in the Brazilian Banking System <i>Benjamin Miranda Tabak, Solange Maria Guerra, Eduardo José Araújo</i> <i>Lima and Eui Jung Chang</i>	Oct/2007
146	Movimentos da Estrutura a Termo e Critérios de Minimização do Erro de Previsão em um Modelo Paramétrico Exponencial Caio Almeida, Romeu Gomes, André Leite e José Vicente	Out/2007
147	Explaining Bank Failures in Brazil: Micro, Macro and Contagion Effects (1994-1998) Adriana Soares Sales and Maria Eduarda Tannuri-Pianto	Oct/2007
148	Um Modelo de Fatores Latentes com Variáveis Macroeconômicas para a Curva de Cupom Cambial <i>Felipe Pinheiro, Caio Almeida e José Vicente</i>	Out/2007
149	Joint Validation of Credit Rating PDs under Default Correlation Ricardo Schechtman	Oct/2007

150	A Probabilistic Approach for Assessing the Significance of Contextual Variables in Nonparametric Frontier Models: an Application for Brazilian Banks Roberta Blass Staub and Geraldo da Silva e Souza	Oct/2007
151	Building Confidence Intervals with Block Bootstraps for the Variance Ratio Test of Predictability <i>Eduardo José Araújo Lima and Benjamin Miranda Tabak</i>	Nov/2007
152	Demand for Foreign Exchange Derivatives in Brazil: Hedge or Speculation? <i>Fernando N. de Oliveira and Walter Novaes</i>	Dec/2007
153	Aplicação da Amostragem por Importância à Simulação de Opções Asiáticas Fora do Dinheiro Jaqueline Terra Moura Marins	Dez/2007
154	Identification of Monetary Policy Shocks in the Brazilian Market for Bank Reserves Adriana Soares Sales and Maria Tannuri-Pianto	Dec/2007
155	Does Curvature Enhance Forecasting? <i>Caio Almeida, Romeu Gomes, André Leite and José Vicente</i>	Dec/2007
156	Escolha do Banco e Demanda por Empréstimos: um Modelo de Decisão em Duas Etapas Aplicado para o Brasil Sérgio Mikio Koyama e Márcio I. Nakane	Dez/2007
157	Is the Investment-Uncertainty Link Really Elusive? The Harmful Effects of Inflation Uncertainty in Brazil <i>Tito Nícias Teixeira da Silva Filho</i>	Jan/2008
158	Characterizing the Brazilian Term Structure of Interest Rates Osmani T. Guillen and Benjamin M. Tabak	Feb/2008
159	Behavior and Effects of Equity Foreign Investors on Emerging Markets <i>Barbara Alemanni and José Renato Haas Ornelas</i>	Feb/2008
160	The Incidence of Reserve Requirements in Brazil: Do Bank Stockholders Share the Burden? <i>Fábia A. de Carvalho and Cyntia F. Azevedo</i>	Feb/2008
161	Evaluating Value-at-Risk Models via Quantile Regressions Wagner P. Gaglianone, Luiz Renato Lima and Oliver Linton	Feb/2008
162	Balance Sheet Effects in Currency Crises: Evidence from Brazil Marcio M. Janot, Márcio G. P. Garcia and Walter Novaes	Apr/2008
163	Searching for the Natural Rate of Unemployment in a Large Relative Price Shocks' Economy: the Brazilian Case <i>Tito Nícias Teixeira da Silva Filho</i>	May/2008
164	Foreign Banks' Entry and Departure: the recent Brazilian experience (1996-2006) <i>Pedro Fachada</i>	Jun/2008
165	Avaliação de Opções de Troca e Opções de <i>Spread</i> Européias e Americanas	Jul/2008
	Giuliano Carrozza Uzêda Iorio de Souza, Carlos Patrício Samanez e Gustavo Santos Raposo	

166	Testing Hyperinflation Theories Using the Inflation Tax Curve: a case study <i>Fernando de Holanda Barbosa and Tito Nícias Teixeira da Silva Filho</i>	Jul/2008
167	O Poder Discriminante das Operações de Crédito das Instituições Financeiras Brasileiras <i>Clodoaldo Aparecido Annibal</i>	Jul/2008
168	An Integrated Model for Liquidity Management and Short-Term Asset Allocation in Commercial Banks Wenersamy Ramos de Alcântara	Jul/2008
169	Mensuração do Risco Sistêmico no Setor Bancário com Variáveis Contábeis e Econômicas Lucio Rodrigues Capelletto, Eliseu Martins e Luiz João Corrar	Jul/2008
170	Política de Fechamento de Bancos com Regulador Não-Benevolente: Resumo e Aplicação <i>Adriana Soares Sales</i>	Jul/2008
171	Modelos para a Utilização das Operações de Redesconto pelos Bancos com Carteira Comercial no Brasil Sérgio Mikio Koyama e Márcio Issao Nakane	Ago/2008
172	Combining Hodrick-Prescott Filtering with a Production Function Approach to Estimate Output Gap <i>Marta Areosa</i>	Aug/2008
173	Exchange Rate Dynamics and the Relationship between the Random Walk Hypothesis and Official Interventions <i>Eduardo José Araújo Lima and Benjamin Miranda Tabak</i>	Aug/2008
174	Foreign Exchange Market Volatility Information: an investigation of real-dollar exchange rate Frederico Pechir Gomes, Marcelo Yoshio Takami and Vinicius Ratton Brandi	Aug/2008
175	Evaluating Asset Pricing Models in a Fama-French Framework Carlos Enrique Carrasco Gutierrez and Wagner Piazza Gaglianone	Dec/2008
176	Fiat Money and the Value of Binding Portfolio Constraints Mário R. Páscoa, Myrian Petrassi and Juan Pablo Torres-Martínez	Dec/2008
177	Preference for Flexibility and Bayesian Updating <i>Gil Riella</i>	Dec/2008
178	An Econometric Contribution to the Intertemporal Approach of the Current Account <i>Wagner Piazza Gaglianone and João Victor Issler</i>	Dec/2008